



Table of Contents

Мар

Lufthansa Aviation Training Center 3

Directions

By Aircraft	4
By Car	5
By Train and Bus	6
Bus Schedule	7

Simulators

Overview

8

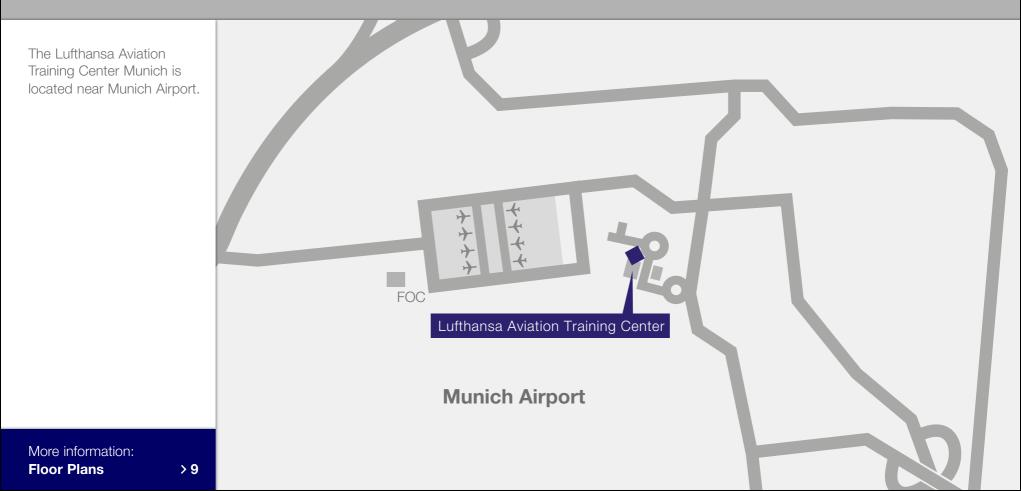
Floor Plans

Bldg. Lohstrasse 25a / Ground Floor	9
Bldg. Lohstrasse 25a / First Floor	10
Bldg. Lohstrasse 25a / Second Floor	11
Bldg. Lohstrasse 25a / Third Floor	12
Bldg. Lohstrasse 26 / VR Hub	13

Services

Services of Lufthansa Aviation Training	14
Business Services	16
Food and Beverages	17
Lockers, Parking, First Aid	19
Customer Satisfaction Management	20

Map / Lufthansa Aviation Training Center



Directions / By Aircraft

The LATC shuttle bus will take you from Terminal 2 to the Lufthansa Aviation Training Center in just eight minutes. You can also take a taxi to the Training Center, which is located on Lohstrasse 25a.

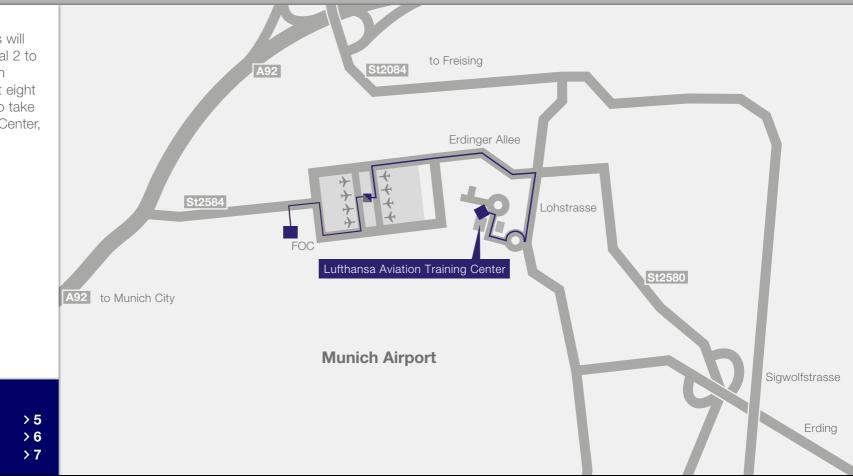
By shuttle bus

More information:

By Train and Bus

Bus Schedule

By Car



Directions / By Car

If you are coming from Munich on the A92 highway, take the St2084 road at the junction and follow it until you reach Lohstrasse.

Designated parking lots around the building are only available for cockpit crews signed in for flight simulator training that day.

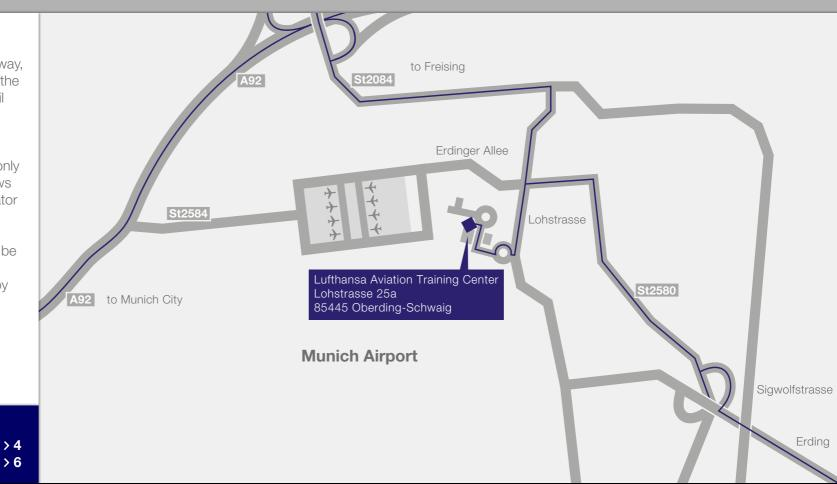
LATC visitors might also be assigned a parking lot if availability is confirmed by LAT prior to the visit.

By car

More information:

By Train and Bus

By Aircraft



5

Directions / By Train and Bus

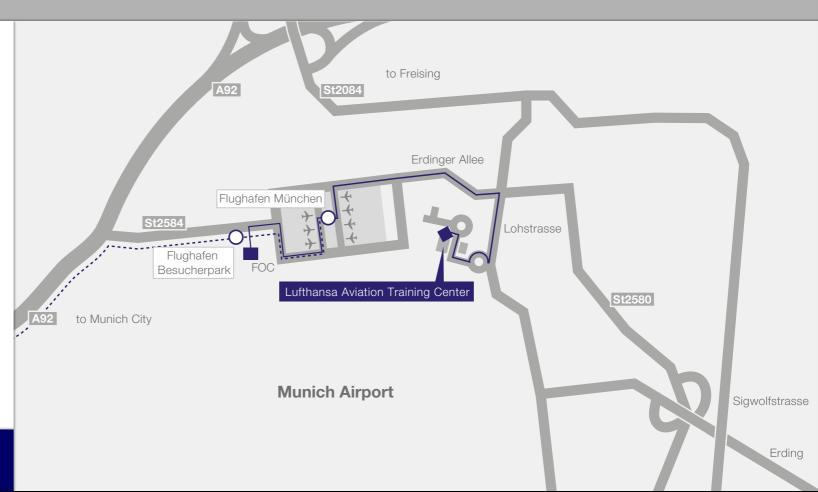
6

The S1 and S8 suburban trains connect Munich Central Station to Munich Airport. From the airport you can reach the Training Center by shuttle bus. There are two stations at the airport: "Flughafen Besucherpark" and "Flughafen München". From the "Flughafen Besucherpark" station, take the LATC shuttle bus at the Flight **Operations Center (FOC)** stop. From the "Flughafen München" station take the LATC shuttle at bus stop 12 (outside arrivals).

- O Train station By bus
- ---- By suburban train

More information: Bus Schedule

>7



The LATC shuttle bus takes you directly to the Training Center. You can catch it at the FOC or at Terminal 2 (bus stop 12, outside arrivals).

Please note: There is no shuttle service on weekends or holidays.

LATC shuttle bus	=OC–T2–Lufthansa Avi	ation Training Center	LATC shuttle bus	_ufthansa Aviation Trai	ning Center–T2–FO
FOC	T2	LATC	LATC	T2	FOC
departure	departure	arrival	departure	departure	arrival
07:00 07:40 08:10 08:40 09:35 11:00 12:05 12:38	07:05 07:45 08:15 08:45 09:40 11:05 12:10 12:43	07:12 07:52 08:22 08:52 09:47 11:12 12:17 12:50	07:20 07:55 08:25 08:55 09:50 11:30 12:20 12:55 15:50	no stop no stop no stop no stop no stop 12:27 13:02 15:57 *	07:32 08:07 08:37 09:07 10:02 11:42 12:32 13:07 16:02
16:03 16:32 17:05 17:40	no stop no stop 17:10 17:45	16:15 16:44 17:17 17:52	16:18 16:45 17:25 18:00	16:25 * 16:52 17:32 18:07	16:30 16:57 17:37 18:12

You'll find the exact times of departure on the current schedules at the bus stop.

Last update July 1st, 2018

No shuttle service available on weekends or holidays. Changes might be possible at any time.

* Boarding point for destination LATC (via FOC)

Simulators / **Overview**

> 10

> 10

> 10

> 10

8

Full-Flight Simulators Airbus

Airbus A320-200 (FT15)
Simulator Hall, First Floor
Airbus A320-200 (FT65)
Simulator Hall, First Floor
Airbus A330-300/340-600 (FT63)
Simulator Hall, First Floor
Airbus A350-900 (FT72)
Simulator Hall, First Floor

More information: Floor Plans

> 9

Safety Training Devices

CEET Airbus A319/A321 Virtual Slide
CEET Airbus A330/A340 Virtual Slide
CEET Boeing 737
CEET CRJ 200
Cockpit Door Keypad Trainer
Doortrainer Airbus A330
Doortrainer Airbus A340-600
Doortrainer Airbus A350
Pilot Incapacitation Trainer
Real Fire Fighting Trainer
Slide Airbus A320 (Tower)
Slide Airbus A340 (Tower)
Virtual Reality Hub

Service Training Devices

Service Mock-up Airbus A320/A340 Service Mock-up First Class

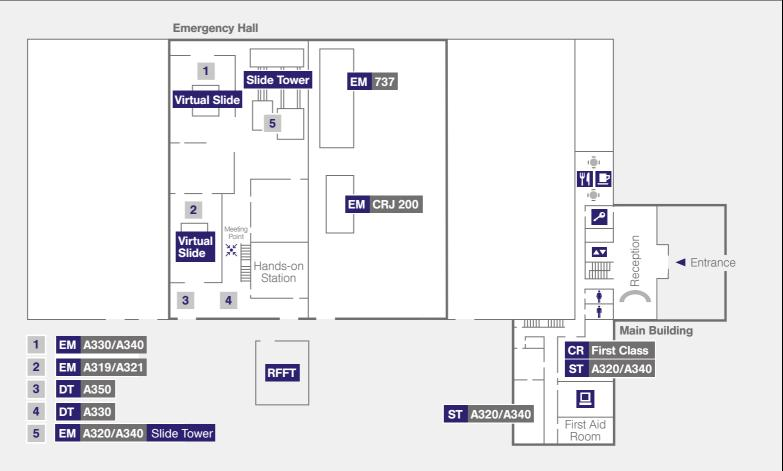
Emergency Hall, Ground Floor	> 9
Emergency Hall, Ground Floor	> 9
Emergency Hall, Ground Floor	> 9
Emergency Hall, Ground Floor	> 9
Emergency Hall, First Floor	> 10
Emergency Hall, Ground Floor	> 9
Emergency Hall, First Floor	> 10
Emergency Hall, Ground Floor	> 9
Emergency Hall, First Floor	> 10
Emergency Hall, Ground Floor	> 9
Emergency Hall, Ground Floor	> 9
Emergency Hall, Ground Floor	> 9
Bldg. Lohstrasse 26, First Floor	> 13

Main Building, Ground Floor	>9
Main Building, Ground Floor	>9

Floor Plans / Bldg. Lohstrasse 25a / Ground Floor

Here you will find service training facilities including two combined Mock-ups (A320/A340), 4 Safety Training Devices, 2 Door Trainers, 1 Tower with 2 Slides, 2 Virtual Slides, a Hands-on Station, 1 Real Fire Fighting Trainer and a room for first class service training. The cafeteria "Bartesse" offers a selection of hot and cold beverages and snacks. It opens Mon-Fri from 7:30 a.m. to 4 p.m. Classrooms are located on floors 1–3.





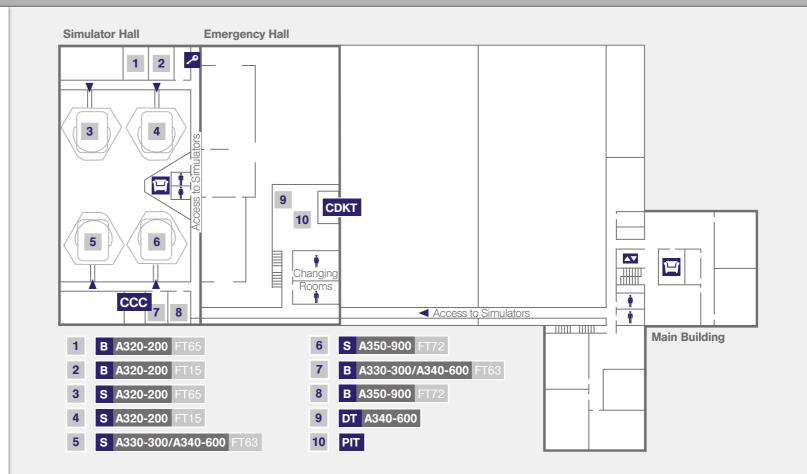
Floor Plans / Bldg. Lohstrasse 25a / First Floor

The emergency hall and the simulator hall can be reached via the galleries on the First Floor. The emergency hall is equipped with a Door Trainer, a Cockpit Door Keypad Trainer and a PIT. In the simulator hall you will find 4 Full-Flight Simulators with Briefing Rooms, as well as a Break Room with a vending machine.



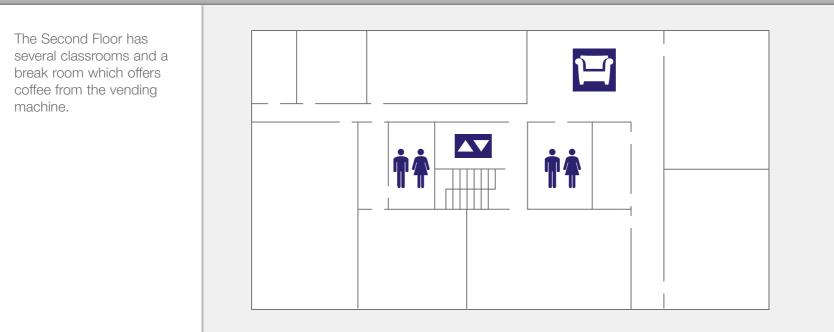
Lift

ockers



> 10

Floor Plans / Bldg. Lohstrasse 25a / Second Floor





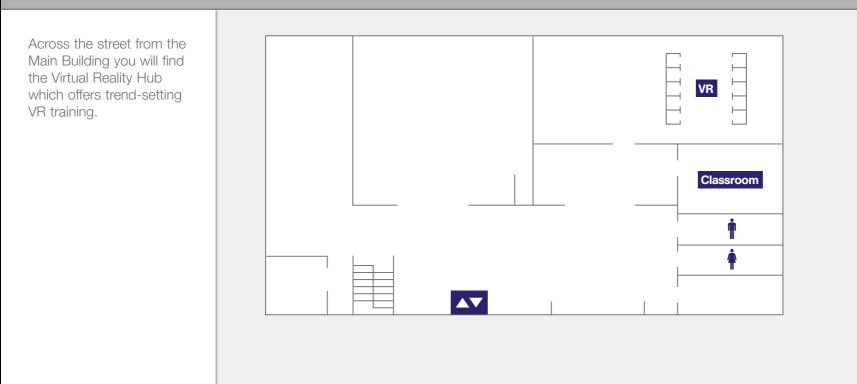
Floor Plans / Bldg. Lohstrasse 25a / Third Floor



> 12



Floor Plans / Bldg. Lohstrasse 26 / First Floor





GROUP SERVICES OF LUFTHANSA AVIATION TRAINING

We are there for you: 24 hours a day, 7 days a week. Phone: +49 69 696 72444 Fax: +49 69 696 93950 E-mail: info@lat.dlh.de

SERVICE CENTER MUNICH

Our service center is always there for you. No matter whether you are looking for helpful tips and guidelines in regards of your upcoming event or any other inquiries. **Opening hours: Mon–Fri 7:30 a.m.–6:00 p.m.**

Lufthansa Aviation Training Center Lohstrasse 25a 85445 Oberding-Schwaig Phone: +49 89 977 6160 Fax: +49 89 977 6199 E-mail: servicecentermuc@lat.dlh.de Main Building, Ground Floor > 9

SIM KEY CARD

In order to access the simulators, you will require a SIM key card. This can be obtained from reception during opening hours (Mon–Fri 7:30 a.m. to 6:00 p.m.) at the Service Center Munich. During nighttime, weekends and public holidays, you may use the bell at the doors and turnstiles to get access to the simulators.

Main Building, Ground Floor > 9

WLAN ZONES

Free WLAN is available in our entire training building.

COPIER AND PRINTERCrew Communication CenterSimulator Hall, First Floor> 10Break RoomMain Building, First Floor> 10

FURTHER QUESTIONS

Please ask our colleagues at the reception desk or at Maintenance (First Floor, FFS Hall). They will be glad to assist you.

Reception Desk Main Building, Ground Floor > 9

RESTAURANT "BAYERN BANKETT TECNOPARK"

The restaurant serves breakfast, lunch, snacks and a selection of beverages. To pay for food and drinks at the restaurant, you have the option of obtaining a guest card, which you receive at the vending machine in the entrance hall of the Lufthansa Aviation Training Center by pledge or cash payment. With the guest card you will receive an additional discount on the offered food.

Opening hours: Mon-Fri 8:00 a.m.-1:30 p.m.

Bayern Bankett Lohstrasse 26 85445 Oberding-Schwaig (Across the street from our Training Center)

CAFETERIA "BARTESSE"

The "Bartesse" serves coffee, tea, snacks and a selection of beverages. To pay for food and drinks you have the option of obtaining a guest card.

Opening hours: Mon–Fri 7:30 a.m.–4:00 p.m.

Main Building, Ground Floor > 9

VENDING MACHINES

Snacks are available from the vending machines, 24 hours a day, 7 days a week.

Break Rooms	Simulator Hall, First Floor	> 10
	Main Building, First Floor	> 10

LOCKERS

There are lockers available for your luggage.

Main Building, next to the reception desk > 9

PARKING

Parking space is available for simulator crews on the reserved parking lots. LH Cockpit and Cabin Crews can use the parking space P 81 at the Flight Operations Center (FOC).

FIRST AID ROOM

A first aid room is available. Trained first aid staff can be requested via the reception. You will find first aid kits, showing you the phone numbers of trained staff on every floor.

Main Building, Ground Floor > 9

WE VALUE YOUR FEEDBACK

As a company with a strong customer focus, we do everything we can to provide the finest service possible. Your suggestions or criticism can help us to improve. We look forward to receiving your comments via any of the channels listed below.

HOTLINE

All our Briefing Rooms have a telephone and a list of numbers to dial if you have any queries, or would like to provide feedback. Your call will be answered personally by a staff member of Lufthansa Aviation Training.

OUR STAFF

Our Service Center or Maintenance colleagues will be happy to receive your feedback and forward it to the right place. If you'd like to track your feedback's progress, please leave your contact data so we can respond.

SIMULATOR TERMINAL – SATISFACTION SURVEY

After your simulator session, a short satisfaction survey will appear on the display of your simulator terminal. This takes just two minutes to complete, and we would greatly appreciate your co-operation. You'll find a simulator terminal on every simulator.

E-MAIL AND CONTACT

Like to send feedback from outside the Training Center?

Please e-mail us at info@lat.dlh.de, or visit our website www.lufthansa-aviation-training.com and use the form in the contact area.

2/2



Lufthansa Aviation Training Germany GmbH Lohstrasse 25a 85445 Oberding-Schwaig Germany Phone: +49 89 977 6160 Fax: +49 89 977 6199 E-mail: servicecentermuc@lat.dlh.de www.lufthansa-aviation-training.com